

Inter and intra-variation observed from a NIST interlaboratory study on DNA mixture interpretation in the U.S. (MIX13)

Michael Coble<sup>1</sup>, PhD, Jo Anne Bright<sup>2</sup>, PhD, James Curran<sup>3</sup>, PhD, and John Butler<sup>1</sup>, PhD ¹National Institute of Standards and Technology, Gaithersburg, USA ²The Institute of Environmental Science and Research, Auckland, NZ ³The University of Auckland, Auckland, NZ

26<sup>th</sup> Congress of the ISFG, Krakow, Poland 05 September 2015

#### NIST and NIJ Disclaimer

Past and Present Funding: Interagency Agreement between the National Institute of Justice and NIST Law Enforcement Standards Office

Points of view are mine and do not necessarily represent the official position or policies of the US Department of Justice or the National Institute of Standards and Technology.

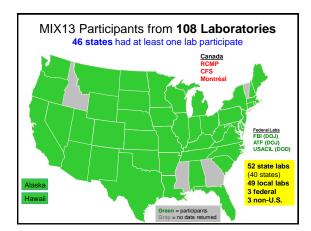
Certain commercial equipment, instruments, software and materials are identified in order to specify experimental procedures as completely as possible. In no case does such identification imply a recommendation or endorsement by the National Institute of Standards and Technology nor does it imply that any of the materials, instruments or equipment identified are necessarily the best available for the purpose.

NIST Interlaboratory Studies on DNA Mixture Interpretation

#### Summary of DNA Mixture Interlaboratory Studies

Study	Year	# Labs	# Samples	Mixture Types
MSS 1	1997	22	11 stains	ss, 2p, 3p
MSS 2	1999	45	11 stains	ss, 2p, 3p
MSS 3	2000-01	74	7 extracts	ss, 2p, 3p
MIX05	2005	69	4 cases (.fsa)	only 2p
MIX13	2013	108	5 cases (.fsa)	2p, 3p, 4p

- · Other recent studies
  - UK Regulator
  - DFSC (US Department of Defense Lab)

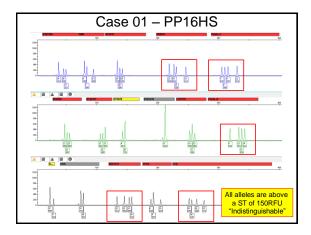


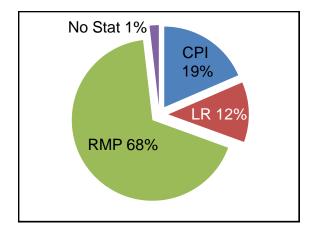
Due to the number of laboratories responding and the federal, state, and local coverage obtained, this MIX13 interlaboratory study can be assumed to provide a reasonable representation of current U.S. forensic DNA lab procedures across the community

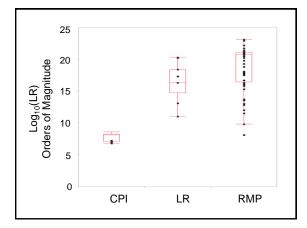
Purpose of MIX13 Cases						
	Challenge provided to study responses					
Case 1	~1:1 mixture (2-person)					
Case 2	Low template profile with potential dropout (3-person)					
Case 3	Potential relative involved (3-person)					
Case 4	Minor component (2-person)					
Case 5	Complex mixture (>3-person) with <b># of contributors</b> ; inclusion/exclusion issues					
According to Ger	rman Stain Commission (2009) mixture types: 1 = A, 2 = C, 3 = ?, 4 = B, 5 = ?					

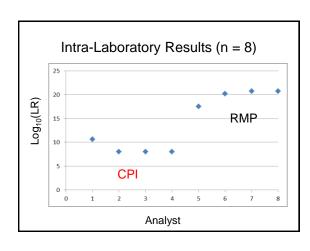
# MIX13 Study (Case 01)

- Summary Mock sexual assault, 2 person 50:50 mixture, all alleles above a ST of 150 RFU.
- Purpose How many labs would consider the victim's profile and determine genotypes (deconvolution) for a mRMP statistic?



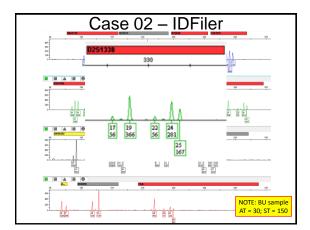





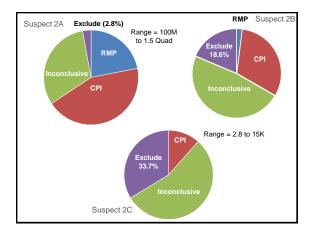


#### Conclusions

- · No false exclusions
- Wide range of variation in stats reported for labs that inferred genotypes (RMP or LR).



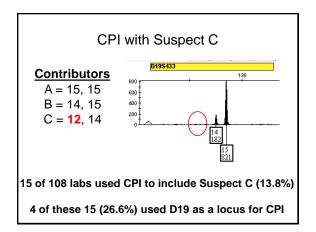





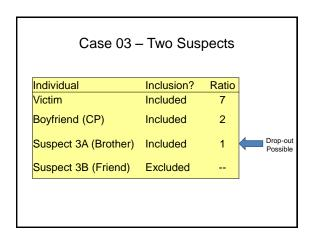
#### Intra-Laboratory Results (n = 8) Analyst Suspect A Suspect B Suspect C Suspect D Inconclusive - A, B, C Excluded Excluded 2 6.74 Quad 23.6 Excluded 3 Inconclusive - A, B, C Excluded 4 **9.4** for A, B, C\_\_ Excluded 5 Excluded 4.1 Quint 37 Excluded **230** for A, B 6 Inconclusive Excluded 7 **9.4** for A, B Excluded Excluded 8 **37.3** for A, B Excluded Excluded

#### Concerns with Case 02

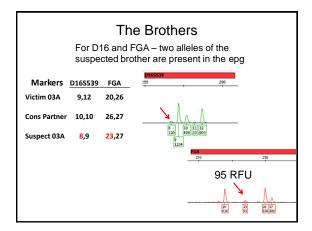
- One lab included Suspect D (False Inclusion).
- A substantial number of labs falsely excluded the two low-level contributors.
- Major concern with labs using CPI for contributor #3...

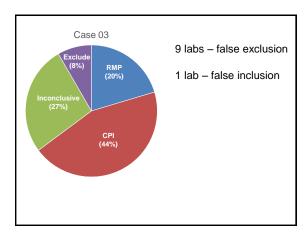


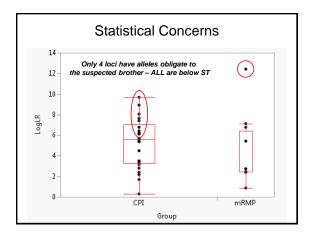





The Brothers									
Markers	D8S1179	D21S11	D7S820	CSF1PO	D3S1358	3 TH01			
Victim 03A	12,15	31.2,31.2	10,10	10,11	14,14	9.3,9.3			
Cons Partner	14,14	28,35	10,11	10,12	14,18	7,8			
Suspect 03A	14,15	28,35	10,11	12,12	14,18	7,8			
Markers	D13S317	vWA -	TPOX D	18S51 D	55818				
Victim 03A	11,12	15,15	9,11 1	12,13	11,12				
Cons Partner	12,13	17,21	6,8 1	13,16	10,12				
Suspect 03A	12,13	17,21	8 <b>,9</b> 1	13,16	10,12				



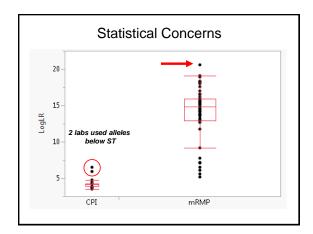


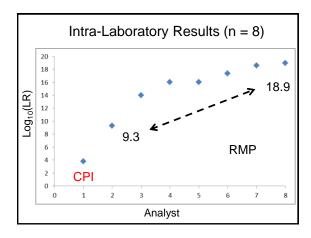


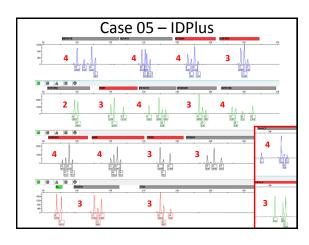


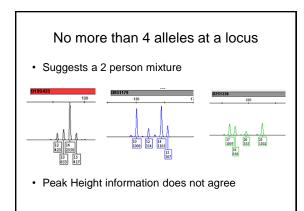
# MIX13 Study (Case 04)

- Summary Mock sexual assault, 2 person 3.5:1 mixture, minor component has alleles below the ST of 150 (required by all labs!)
- Purpose How many labs would attempt to separate the two components?
- · No false exclusions.





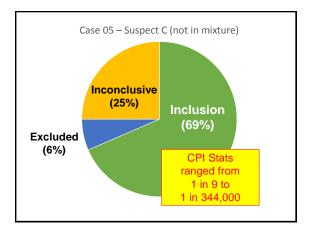




# MIX13 Study (Case 05)

- Summary Mock bank robbery with ski mask evidence (touch DNA), 4 person 1:1:1:1 mixture.
- However this mixture had no more than 4 alleles at any locus (appears as a 2p mixture). 2 of the 4 contributors were provided along with a non-contributor.
- Purpose How many labs would consider this mixture as too complex to interpret?

# Individual Suspect 5A Suspect 5B Suspect 5C Not in the mixture



# **Concluding Thoughts**

- Despite the improvements in protocols and interpretation guidelines since 2010, mixture interpretation is still all over the place.
- Some of this is a consequence of using a statistical approach that is inappropriate for complex mixture interpretation – CPI is often being used as a substitute for interpretation, and has the risk of including a noncontributor.

### **Concluding Thoughts**

- Better training and improved validations for mixture interpretation is needed!
- Software solutions may assist in mixture interpretation, statistical evaluation, and removal of bias – however, "black box" solutions are not helpful for the analyst who will need to explain the process to the trier of fact.

# Thank you for your attention

#### Acknowledgments

Dr. Charlotte Word Dr. Robin Cotton

NIST
Dr. Dave Duewer
Becky Steffen
Margaret Kline
Dr. Peter Vallone



#### **Contact Information**

Michael D. Coble, Ph.D.
Research Biologist, NIST Applied Genetics Group
michael.coble@nist.gov