Maryland Mixture Workshop

Foundations for Mixture Interpretation: ISFG and SWGDAM

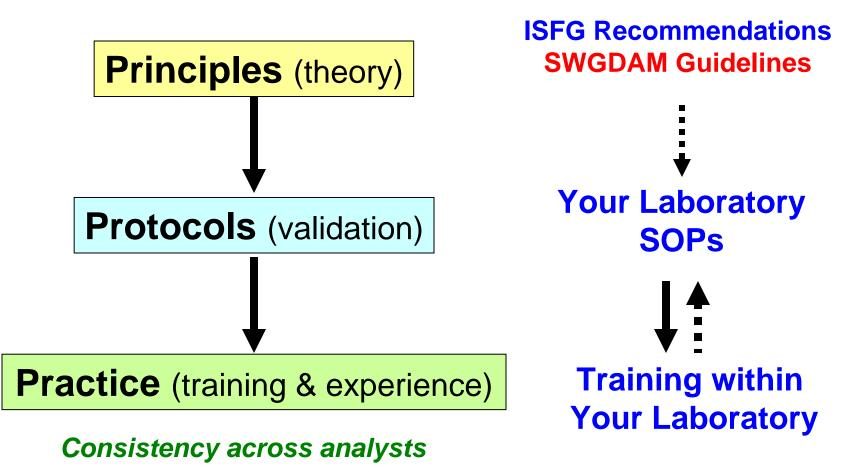
John M. Butler

National Institute of Standards and Technology

Baltimore, MD April 12, 2011



Elements of DNA Mixture Interpretation



Periodic training will aid accuracy and efficiency within your laboratory.

SWGDAM STR Interpretation Guidelines

- SWGDAM approved on January 14, 2010
- Publicly released **April 8, 2010** on the FBI website for the CODIS group

http://www.fbi.gov/about-us/lab/codis/swgdam-interpretation-guidelines

SWGDAM Interpretation Guidelines for Autosomal STR Typing by Forensic DNA Testing Laboratories

- <u>Guidelines</u>
 - Not Standards
 - No lab should be audited against this document
- Autosomal STR Typing
 - This document does not address Y-STRs, mitochondrial DNA testing, or CODIS entries
- Forensic DNA Testing Laboratories
 - Databasing labs may have different issues since they are working with known single source samples

Members of SWGDAM Mixture Committee over the time period of Jan 2007 to Jan 2010

- John Butler (NIST) chair
- Mike Adamowicz (CT)
- Terry Coons (OR)
- Jeff Modler (RCMP)
- Phil Kinsey (MT)
- Todd Bille (ATF)
- Allison Eastman (NYSP)
- Bruce Heidebrecht (MD)
- Tamyra Moretti (FBI DNA Unit I)
- **George Carmody** (Carleton U)
- Roger Frappier (CFS-Toronto)
- Jack Ballantyne (UCF/NCFS)

Gary Sims (CA DOJ) - co-chair Joanne Sgueglia (MA) Gary Shutler (WA) Cecelia Crouse (PBSO) Hiron Poon (RCMP) Steve Lambert (SC) Steven Myers (CA DOJ) Ann Gross (MN BCA)

The 15 members in bold font were involved with most of the writing (July-Oct 2009)

Purpose and Scope of Document

SWGDAM Interpretation Guidelines for Autosomal STR Typing by Forensic DNA Testing Laboratories

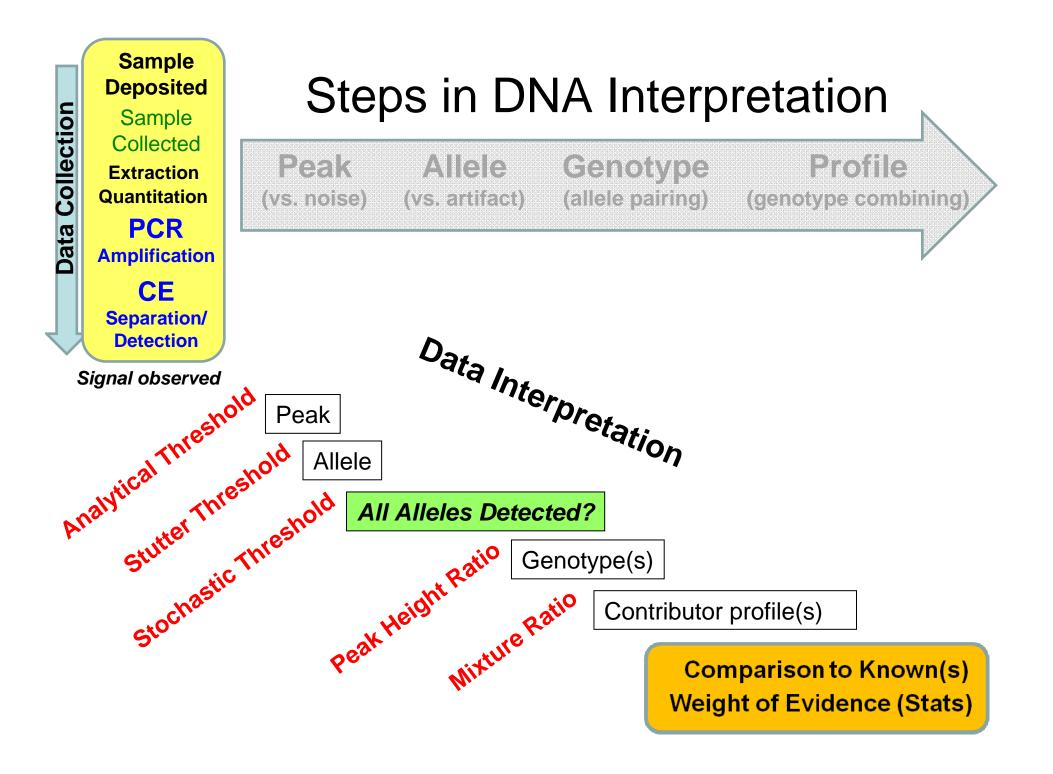
Due to the multiplicity of forensic sample types and the potential complexity of DNA typing results, it is impractical and infeasible to cover every aspect of DNA interpretation by a preset rule. However, the laboratory should utilize written procedures for interpretation of analytical results with the understanding that specificity in the standard operating protocols will enable greater consistency and accuracy among analysts within a laboratory.

http://www.fbi.gov/about-us/lab/codis/swgdam-interpretation-guidelines

Overview of these SWGDAM Guidelines

- Preliminary evaluation of data is something a peak and is the analysis method working properly?
- 2. Allele designation calling peaks as alleles
- Interpretation of DNA typing results using the allele information to make a determination about the sample
 - 1. Non-allelic peaks
 - 2. Application of peak height thresholds to allelic peaks
 - 3. Peak height ratio
 - 4. Number of contributors to a DNA profile
 - 5. Interpretation of DNA typing results for mixed samples
 - 6. Comparison of DNA typing results
- Statistical analysis of DNA typing results assessing the meaning (rarity) of a match

Other supportive material: statistical formulae, references, and glossary



Interpretation of Evidence Completed before Comparison to Known(s)

- "3.6.1. The laboratory must establish guidelines to ensure that, to the extent possible, DNA typing results from evidentiary samples are interpreted before comparison with any known samples, other than those of assumed contributors."
 - While the FBI QAS do not address this issue, this is an example of an issue felt by the committee members to be of such importance that it warranted a "must."

Stats Required for Inclusions

SWGDAM Interpretation Guideline 4.1:

"The laboratory must perform statistical analysis in support of any inclusion that is determined to be relevant in the context of a case, irrespective of the number of alleles detected and the quantitative value of the statistical analysis."

Buckleton & Curran (2008): "There is a considerable aura to DNA evidence. Because of this aura **it is vital that weak evidence is correctly represented as weak or not presented at all**."

Buckleton, J. and Curran, J. (2008) A discussion of the merits of random man not excluded and likelihood ratios. *Forensic Sci. Int. Genet.* 2: 343-348.

All Statistical Approaches Are Considered

Table 1 – Suitable Statistical Analyses for DNA Typing Results

The statistical methods listed in the table cannot be combined into one calculation. For example, combining RMP at one locus with a CPI calculation at a second locus is not appropriate. However, an RMP may be calculated for the major component of a mixture and a CPE/CPI for the entire mixture (as referred to in section 4.6.2).

Category of DNA Typing Result	RMP	CPE/CPI	LR (1)
Single Source	~		~
Single Major Contributor to a Mixture	~		<
Multiple Major Contributors to a Mixture	✓ (2)	✓ (2)	<
Single Minor Contributor to a Mixture	>	✓ (3)	•
Multiple Minor Contributors to a Mixture	✓ (2)	✓ (3)	~
Indistinguishable Mixture	✓ (1)	✓	~

(1) Restricted or unrestricted

(2) Restricted

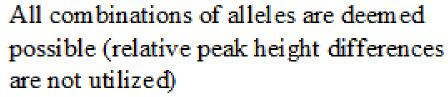
(3) All potential alleles identified during interpretation are included in the statistical calculation

http://www.fbi.gov/about-us/lab/codis/swgdam-interpretation-guidelines

Unrestricted vs. Restricted

Use of peak height information to select only certain combinations

<u>Unrestricted</u>



AB + AC + AD + BC + BD + CD

Restricted

Based on relative peak heights, alleles are paired only where specific combinations of alleles are deemed possible

AB + AC + AD + BC + BD + CD

http://www.fbi.gov/hq/lab/html/codis_swgdam.pdf

Glossary with 46 Defined Terms

Glossary for this document

Allelic dropout: failure to detect an allele within a sample or failure to amplify an allele during PCR.

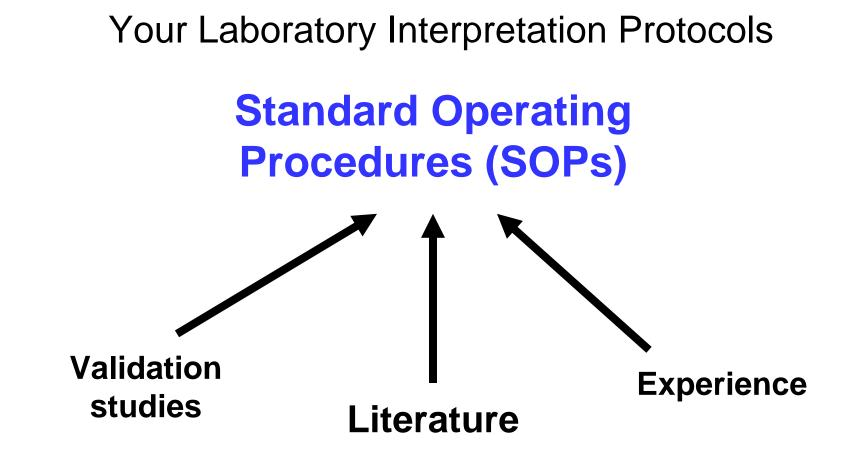
Analytical threshold: the minimum height requirement at and above which detected peaks can be reliably distinguished from background noise; peaks above this threshold are generally not considered noise and are either artifacts or true alleles.

Artifact: a non-allelic product of the amplification process (e.g., stutter, non-templated nucleotide addition, or other non-specific product), an anomaly of the detection process (e.g., pull-up or spike), or a by-product of primer synthesis (e.g., "dye blob").

Coincidental match: a match which occurs by chance.

Composite profile: a DNA profile generated by combining typing results from different loci obtained from multiple injections of the same amplified sample and/or multiple amplifications of the same DNA extract. When separate extracts from different locations on a given evidentiary item are combined prior to amplification, the resultant DNA profile is not considered a composite profile.

http://www.fbi.gov/about-us/lab/codis/swgdam-interpretation-guidelines



SWGDAM Guidelines (2010) Introduction: ...the laboratory should utilize written procedures for interpretation of analytical results with the understanding that specificity in the standard operating protocols will enable greater consistency and accuracy among analysts within a laboratory. It is recommended that standard operating procedures for the interpretation of DNA typing results be sufficiently detailed that other forensic DNA analysts can review, understand in full, and assess the laboratory's policies and practices. The laboratory's interpretation guidelines should be based upon validation studies, scientific literature, and experience.

The Mixture Literature

See provided reference list with over 100 relevant references for further information on each topic discussed in today's workshop (4 articles along with the SWGDAM Guidelines have also been included in the handout)

Revised Quality Assurance Standard Requirement for Literature Review

Quality Assurance Standards for Forensic DNA Testing Laboratories (effective July 1, 2009)

5.1.3.2. The laboratory shall have a program approved by the technical leader for the **annual review of scientific literature** that documents the analysts' ongoing reading of scientific literature. The laboratory shall maintain or have physical or electronic access to a collection of current books, reviewed journals, or other literature applicable to DNA analysis.

http://www.fbi.gov/hq/lab/fsc/backissu/oct2008/standards/2008_10_standards01b.htm

Useful Articles on DNA Mixture Interpretation

- Buckleton, J.S. and Curran, J.M. (2008) A discussion of the merits of random man not excluded and likelihood ratios. *Forensic Sci. Int. Genet.* 2: 343-348.
- Budowle, B., *et al.* (2009) Mixture interpretation: defining the relevant features for guidelines for the assessment of mixed DNA profiles in forensic casework. *J. Forensic Sci.* 54: 810-821.
- Clayton, T.M., *et al.* (1998) Analysis and interpretation of mixed forensic stains using DNA STR profiling. *Forensic Sci. Int.* 91: 55-70.
- Gill, P., *et al.* (2006) DNA commission of the International Society of Forensic Genetics: Recommendations on the interpretation of mixtures. *Forensic Sci. Int.* 160: 90-101.
- Gill, P., *et al.* (2008) National recommendations of the technical UK DNA working group on mixture interpretation for the NDNAD and for court going purposes. *FSI Genetics* 2(1): 76–82.
- Schneider, P.M., *et al.* (2009) The German Stain Commission: recommendations for the interpretation of mixed stains. *Int. J. Legal Med.* 123: 1-5.

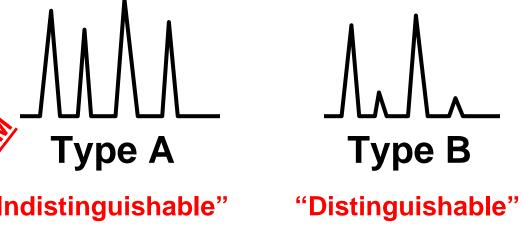
Articles in bold font are included in the workshop handouts

German Mixture Classification Scheme

Schneider et al. (2009) Int. J. Legal Med. 123: 1-5

(German Stain Commission, 2006):

- Type A: no obvious major contributor, no evidence of stochastic effects
- Type B: clearly distinguishable major and minor contributors; consistent peak height ratios of *approximately 4:1* (major to minor component) for all heterozygous systems, no stochastic effects
- Type C: mixtures without major contributor(s), evidence for stochastic effects





Type C

"Uninterpretable"

Available for download from the ISFG Website: http://www.isfg.org/Publication;Gill2006



Available online at www.sciencedirect.com



Forensic Science International 160 (2006) 90-101



www.elsevier.com/locate/forsciint

DNA commission of the International Society of Forensic Genetics: Recommendations on the interpretation of mixtures

P. Gill^{a,*}, C.H. Brenner^b, J.S. Buckleton^c, A. Carracedo^d, M. Krawczak^e, W.R. Mayr^f, N. Morling^g, M. Prinz^h, P.M. Schneiderⁱ, B.S. Weir^j

^a Forensic Science Service, Trident Court, 2960 Solihull Parkway, Birmingham, UK ^b Forensic Science Group, School of Public Health, University of California, Berkeley, CA 510-339-1911, USA ^c ESR, Private Bag 92021, Auckland, New Zealand

Our discussions have highlighted a significant need for continuing education and research into this area.

³ University of Washington, Department of Biostatistics, Box 357232, Seattle, WA 98195, USA

Received 4 April 2006; accepted 10 April 2006 Available online 5 June 2006

Gill *et al.* (2006) DNA Commission of the International Society of Forensic Genetics: Recommendations on the interpretation of mixtures. *Forensic Sci. Int.* 160: 90-101

Budowle et al. (2009) Article from the FBI Mixture Committee

J Forensic Sci, May 2009, Vol. 54, No. 3 doi: 10.1111/j.1556-4029.2009.01046.x Available online at: www.blackwell-synergy.com

Bruce Budowle,¹ Ph.D.; Anthony J. Onorato,¹ M.S.F.S., M.C.I.M.; Thomas F. Callaghan,¹ Ph.D.; Angelo Della Manna,² M.S.; Ann M. Gross,³ M.S.; Richard A. Guerrieri,¹ M.S.; Jennifer C. Luttman,¹ M.F.S.; and David Lee McClure,⁴ B.S.

Mixture Interpretation: Defining the Relevant Features for Guidelines for the Assessment of Mixed DNA Profiles in Forensic Casework*

In general we agree with the recommendations of Gill et al. that are: (i) when possible peak height/area should be included in mixture interpretation; (ii) stutter position peaks at similar peak height/area as that of obligate minor contributor alleles should be considered as potential alleles in the interpretation and statistics calculation; and (iii) a stochastic threshold (termed "dropout threshold") should be defined.

Budowle, B., *et al.* (2009) Mixture interpretation: defining the relevant features for guidelines for the assessment of mixed DNA profiles in forensic casework. *J. Forensic Sci.* 54: 810-821.



ISFG Recommendations on Mixture Interpretation

http://www.isfg.org/Publication;Gill2006

- 1. The likelihood ratio (LR) is the preferred statistical method for mixtures over RMNE
- 2. Scientists should be trained in and use LRs
- 3. Methods to calculate LRs of mixtures are cited
- 4. Follow Clayton et al. (1998) guidelines when deducing component genotypes
- 5. Prosecution determines H_p and defense determines H_d and multiple propositions may be evaluated

- 6. When minor alleles are the same size as stutters of major alleles, then they are indistinguishable
- Allele dropout to explain evidence can only be used with low signal data
- 8. No statistical interpretation should be performed on alleles below threshold
- 9. Stochastic effects limit usefulness of heterozygote balance and mixture proportion estimates with low level DNA

Gill *et al.* (2006) DNA Commission of the International Society of Forensic Genetics: Recommendations on the interpretation of mixtures. *Forensic Sci. Int.* 160: 90-101



Available online at www.sciencedirect.com





Forensic Science International 160 (2006) 89

www.elsevier.com/locate/forsciint

Editorial

Editorial on the recommendations of the DNA commission of the ISFG on the interpretation of mixtures

"....These recommendations have been written to serve two purposes: to define a generally acceptable mathematical approach for typical mixture scenarios and to address open questions where practical and generally accepted solutions do not yet exist. This has been done to stimulate the discussion among scientists in this field. The aim is to invite proposals and criticism in the form of comments and letters to the editors of this journal...We are hoping to continue the process to allow the DNA Commission to critically revise or extend these recommendations in due time...."

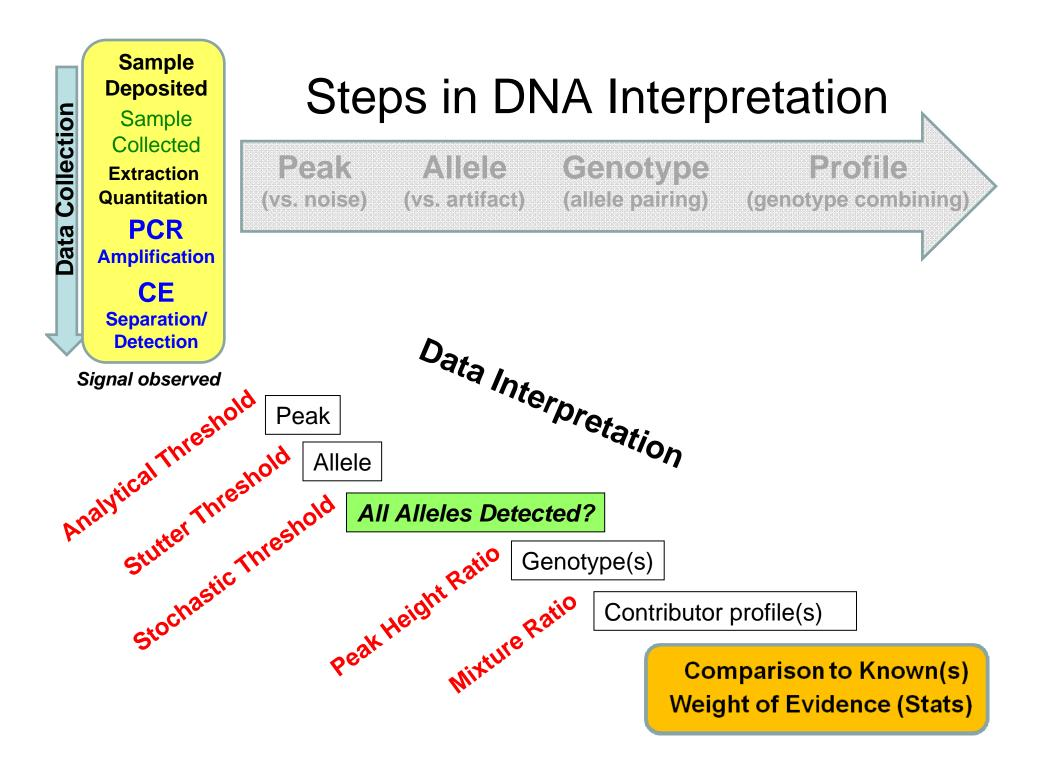
Responses to ISFG DNA Commission Mixture Recommendations

- UK Response
 - Gill et al. (2008) FSI Genetics 2(1): 76-82

German Stain Commission

- Schneider et al. (2006) Rechtsmedizin 16:401-404 (German version)
- Schneider et al. (2009) Int. J. Legal Med. 123: 1-5 (English version)
- ENFSI Policy Statement
 - Morling et al. (2007) FSI Genetics 1(3):291-292
- New Zealand/Australia Support Statement
 - Stringer et al. (2009) FSI Genetics 3(2):144-145
- SWGDAM Interpretation Guidelines
 - Approved Jan 2010 and released April 2010 on FBI website





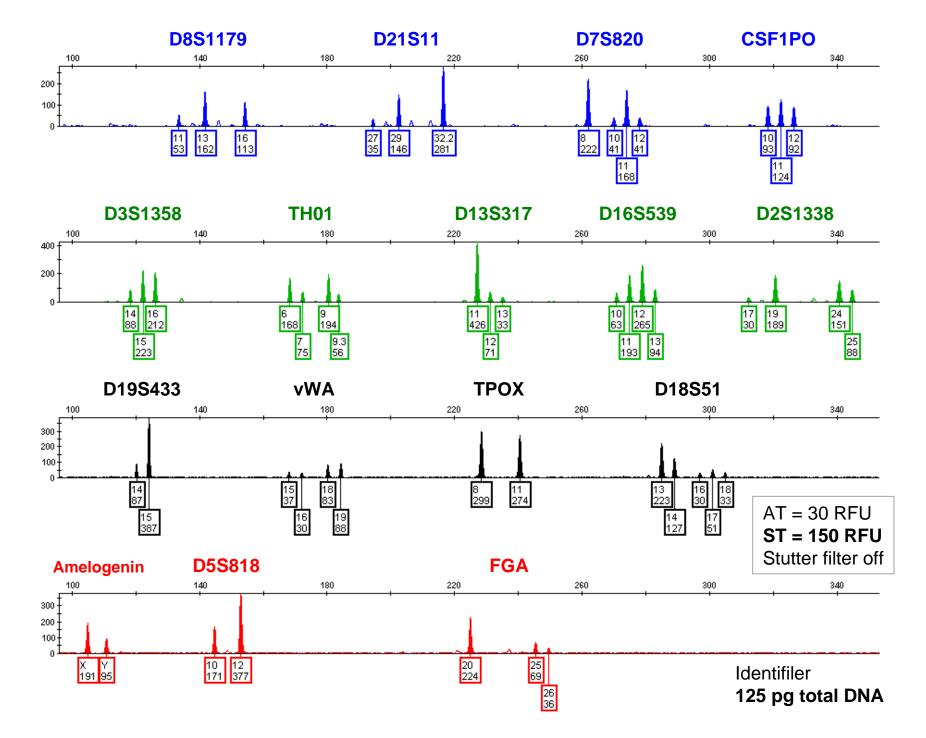
Principles Behind Thresholds

Thresholds	Principles Behind			
(example values)	(if properly set based on lab- & kit-specific empirical data)			
Analytical Threshold (e.g., 50 RFU)	Below this value, observed peaks cannot be reliably distinguished from instrument noise (baseline signal)			
Limit of Linearity (e.g., 5000 RFU)	Above this value, the CCD camera can become saturated and peaks may not accurately reflect relative signal quantities (e.g., flat-topped peaks) and lead to pull-up/ bleed-through between dye color channels			
Stochastic Threshold (e.g., 250 RFU)	Above this peak height value, it is reasonable to assume that allelic dropout of a sister allele of a heterozygote has not occurred at that locus; single alleles above this value in single- source samples are assumed to be homozygous			
Stutter Threshold (e.g., 15%)	Below this value, a peak in the reverse (or forward) stutter position can be designated as a stutter artifact with single- source samples or some mixtures (often higher with lower DNA amounts)			
Peak Height Ratio (e.g., 60%)	Above this value, two heterozygous alleles can be grouped as a possible genotype (often lower with lower DNA amounts)			
Major/Minor Ratio (e.g., 4:1)	When the ratio of contributors is closer than this value in a two- person mixture, it becomes challenging and often impossible to correctly associate genotype combinations to either the major or minor contributor			

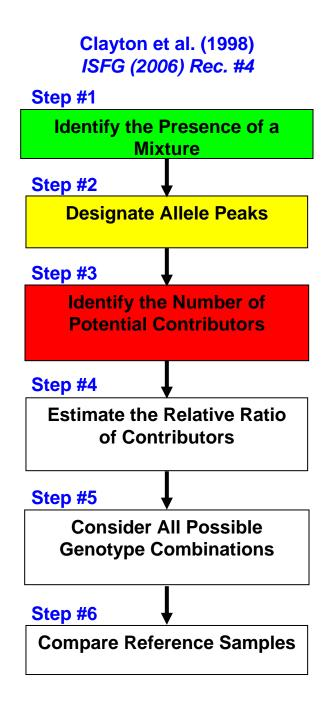
Threshold Decisions

Thresholds to Determine	Decisions to Make (lab & kit specific)	Useful Validation Data		
Analytical = RFU	Single overall value or color specific	Noise levels in negative controls or non-peak areas of positive controls		
Stochastic = RFU	Minimum peak height RFU value or alternative criteria such as quantitation values or use of a probabilitistic genotype approach	Level where dropout occurs in low level single-source heterozygous samples under conditions used (e.g., different injection times, post-PCR cleanup)		
Stutter filter =%	Profile, locus, or allele-specific	Stutter in single-source samples (helpful if examined at multiple DNA quantities)		
Peak Height Ratio =%	Profile, locus, or signal height (quantity) specific	Heterozygote peak height ratios in single-source samples (helpful if examined at multiple DNA quantities)		
Major/Minor Ratio =	When will you attempt to separate components of a mixture into major and minor contributors for profile deductions?	Defined mixture ratios (e.g., 1:1, 1:3, 1:9) with known samples to observe consistency across loci and to assess ability to deduce correct contributor profiles		

An Example...

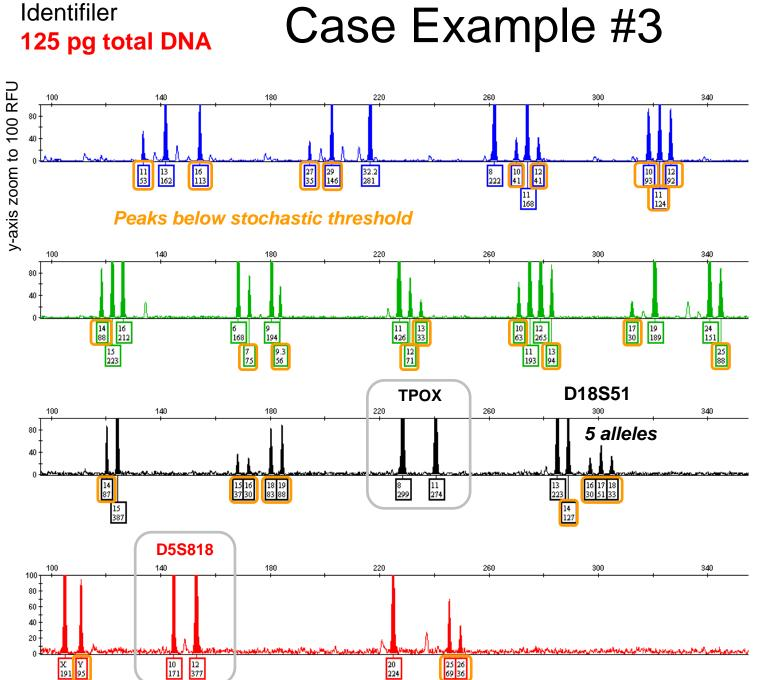


Case Example #3



Impact of Results with Low Level DNA

When amplifying low amounts of DNA (e.g., 125 pg), allele dropout is a likely possibility leading to **higher uncertainty** in the potential number of contributors and in the possible genotype combinations

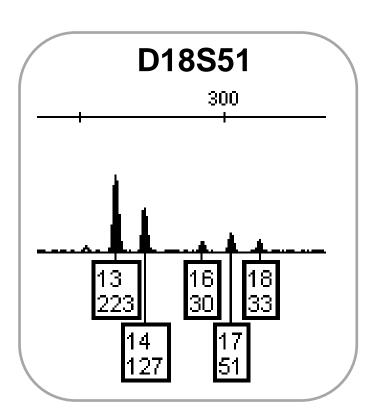


AT = 30 RFU ST = 150 RFU Stutter filter off

What Can We Say about this Result?

- Low level DNA (only amplified 125 pg total DNA)
 - likely to exhibit stochastic effects and have allele dropout
- Mixture of at least 3 contributors
 - Based on detection of 5 alleles at D18S51
 - If at equal amounts, ~40 pg of each contributor (if not equal, then less for the minor contributors); we expect allele dropout
- At least one of the contributors is male
 - Based on presence of Y allele at amelogenin
- Statistics if using CPI/CPE
 - Would appear that we can only use TPOX and D5S818 results with a stochastic threshold of 150 RFU (will explore this further)
- Due to potential of excessive allele dropout, we are unable to perform any meaningful Q-K comparisons

Uncertainty in the Potential Number of Contributors with this Result




5 alleles observed

Several of the peaks are barely above the analytical threshold of 30 RFU

In fact, with an analytical threshold of 50 RFU or even 35 RFU, there would only be three detected alleles at D18S51

- Stochastic effects could result in a high degree of stutter off of the 17 allele making alleles 16 and 18 potential stutter products
- No other loci have >4 alleles detected

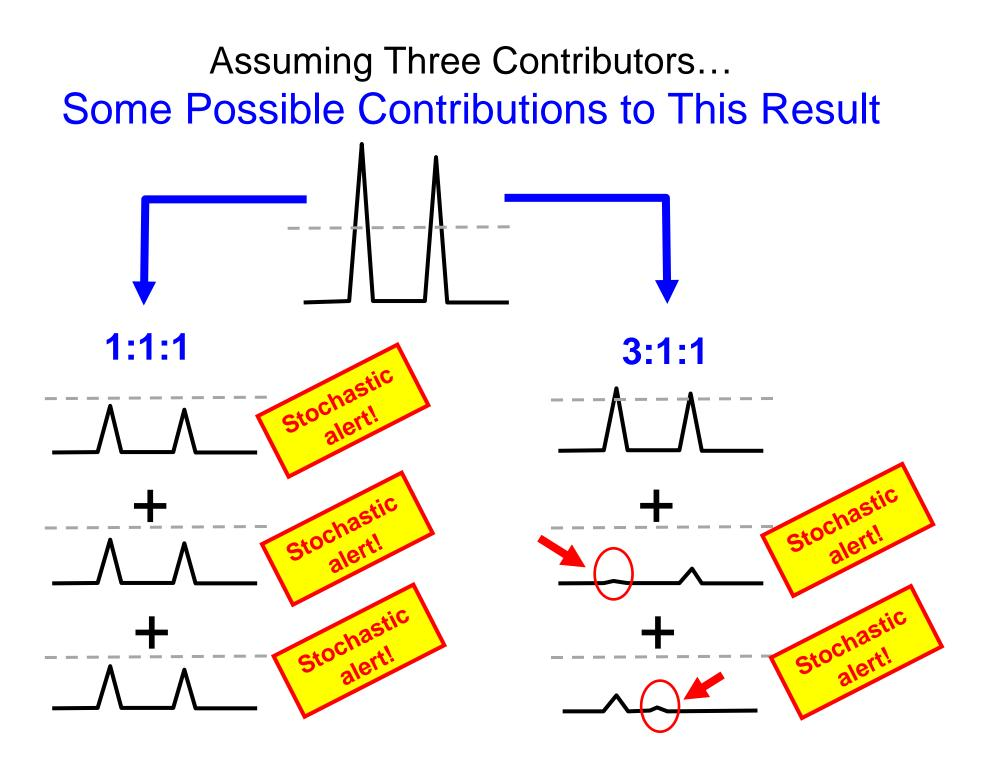
All Detected Alleles Are Above the Stochastic Threshold – Or Are They?



Stochastic threshold = 150 RFU

Does this result guarantee no allele drop-out? We have assumed three contributors. If result is from an equal contribution of 3 individuals...

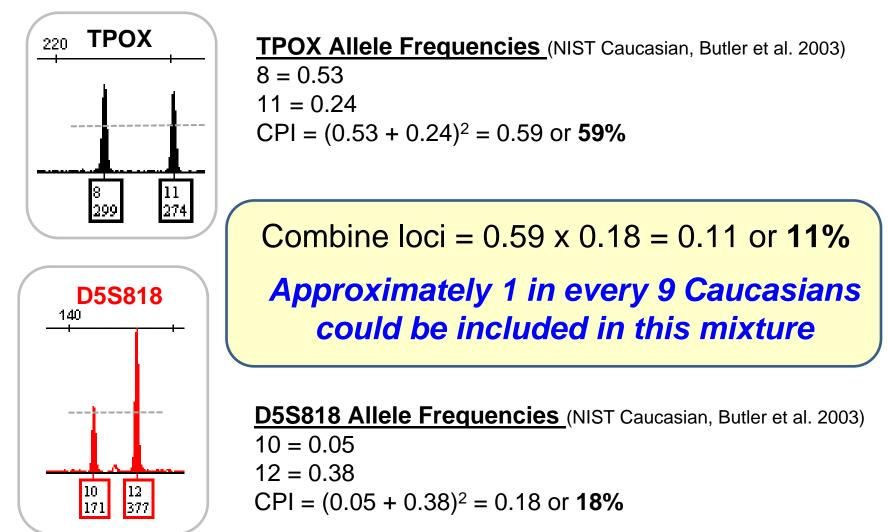
Then some alleles from individual contributors would be below the stochastic threshold and we could not assume that all alleles are being observed!



All Loci Are Not Created Equal when it comes to mixture interpretation

- In the case of less polymorphic loci, such as TPOX, there are fewer alleles and these occur at higher frequency. Thus, there is a greater chance of allele sharing (peak height stacking) in mixtures.
- Higher locus heterozygosity is advantageous for mixture interpretation – we would expect to see more alleles (within and between contributors) and thus have a better chance of estimating the true number of contributors to the mixture

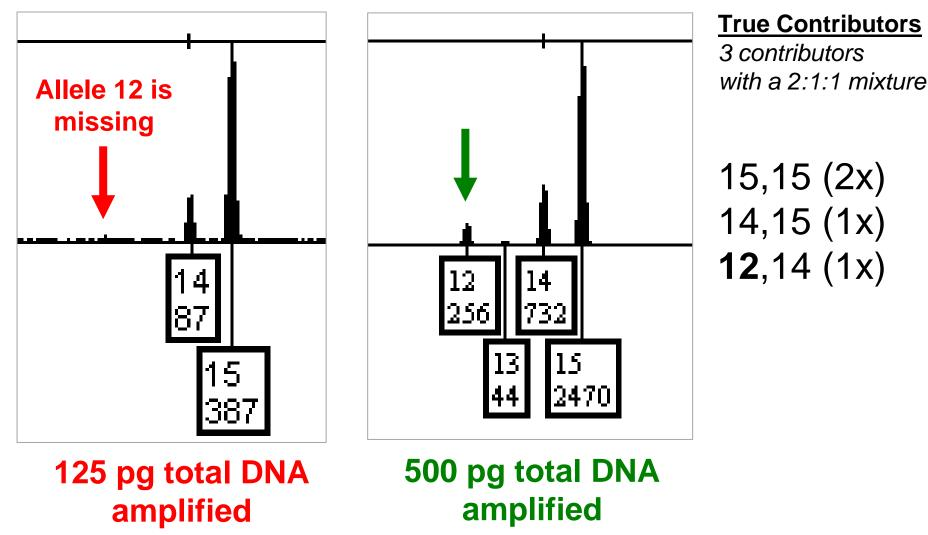
Even if you did attempt to calculate a CPI/CPE statistic using loci with all observed alleles above the stochastic threshold on this result...



Impact of Amplifying More DNA

D19S433

D19S433



How should you handle the suspect comparison(s) with this case result?

- No suspect comparisons should be made as the mixture result has too much uncertainty with stochastic effects that may not account for all alleles being detected
- Declare the result "inconclusive"

How not to handle this result

- "To heck with the analytical and stochastic thresholds", I am just going to see if the suspect profile(s) can fit into the mixture allele pattern observed – and then if an allele is not present in the evidentiary sample try to explain it with possible allele dropout due to stochastic effects
- This is what Bill Thompson calls "painting the target around the arrow (matching profile)..."

Thompson, W.C. (2009) Painting the target around the matching profile: the Texas sharpshooter fallacy in forensic DNA interpretation. *Law, Probability and Risk* 8: 257-276

Value of Using a Profile Interpretation Worksheet

П

PROFILE INTERPRETATION WORKSHEET			Analyti	Analytical threshold: 30 RFU					
PROFILE NAME: Case Example #3					Stutter % used: <i>0% (filter turned-off)</i> Stochastic threshold: <i>150 RFU</i>				
ANALYST: John Butler DATE: 11 October 2010					Peak height ratio: 60%				
MIXTURE: yes no unsure					Comm	Comments: <i>low level DNA (125 pg)</i>			
ID LOCUS	Alleles called	Alleles above Stochastic Threshold	Stutter or other peaks to consider	Possible allele dropout ? Y/N	Stochastic issues? (e.g., elevated stutter, PHR imbalance, drop-in, etc.) Y/N	Degradation / Inhibition (obvious)? Y/N	If mixture, restricted genotypes can be used? Y/N	Can this locus be interpreted ? Y/N	Additional Comments
D8S1179	11,13,16	13	Maybe	Y	Y	N	Ν	N	

Make decisions on the evidentiary sample and document them prior to looking at the known(s) for comparison purposes

What to do with low level DNA mixtures?

- German Stain Commission "Category C" (Schneider et al. 2006, 2009)
 - Cannot perform stats because stochastic effects make it uncertain that all alleles are accounted for
- ISFG Recommendations #8 & #9 (Gill et al. 2006)
 - Stochastic effects limit usefulness
- Fundamentals of Forensic DNA Typing (2010)
 Butler 3rd edition (volume 1), chapter 18
 - Don't go "outside the box" without supporting validation



ISFG Recommendations on Mixture Interpretation

http://www.isfg.org/Publication;Gill2006

- 1. The likelihood ratio (LR) is the preferred statistical method for mixtures over RMNE
- 2. Scientists should be trained in and use LRs
- 3. Methods to calculate LRs of mixtures are cited
- 4. Follow Clayton et al. (1998) guidelines when deducing component genotypes
- 5. Prosecution determines H_p and defense determines H_d and multiple propositions may be evaluated

- 6. When minor alleles are the same size as stutters of major alleles, then they are indistinguishable
- Allele dropout to explain evidence can only be used with low signal data
- 8. No statistical interpretation should be performed on alleles below threshold
- 9. Stochastic effects limit usefulness of heterozygote balance and mixture proportion estimates with low level DNA

Gill *et al.* (2006) DNA Commission of the International Society of Forensic Genetics: Recommendations on the interpretation of mixtures. *Forensic Sci. Int.* 160: 90-101



A Complexity/Uncertainty Threshold

New Scientist article (August 2010)

- How DNA evidence creates victims of chance
 - 18 August 2010 by Linda Geddes
- From the last paragraph:
 - In really complex cases, analysts need to be able to draw a line and say "This is just too complex, I can't make the call on it," says Butler. "Part of the challenge now, is that every lab has that line set at a different place. But the honest thing to do as a scientist is to say: I'm not going to try to get something that won't be reliable."

Summary

- Do not blindly use a stochastic threshold with complex mixtures as assumptions regarding the number of contributors can impact interpretation
- Going back to try and get a better sample from the evidence (if available) is wiser than spending a lot of time trying to work with a poor quality DNA result

Future of Complex, Low-level Mixtures

- If you want to work in this area, you need supporting validation data (collecting a few results at high DNA levels and extrapolating to greater complexity and smaller amounts of DNA will not be sufficient)
- Recent efforts in Europe are focused on modeling uncertainty through probabilistic genotype approaches
- Will require software to perform all of the calculations

STRBase Mixture Section

http://www.cstl.nist.gov/biotech/strbase/mixture.htm

Section launched in October 2010 and will continue to develop over time

- Updated literature lists by topic
- Workshop slides and links to other info
- Useful freeware programs (e.g., Excel macros) will be available for download

Acknowledgments

- SWGDAM Mixture Committee members for their hard work through many long hours of discussing and writing these guidelines
 - Ted Staples for his support as SWGDAM chair
 - Bruce Heidebrecht (for some of the slides)
- NIJ Funding to our NIST Group through NIST OLES interagency agreement 2008-DN-R-121

http://www.cstl.nist.gov/biotech/strbase/training.htm john.butler@nist.gov 301-975-4049